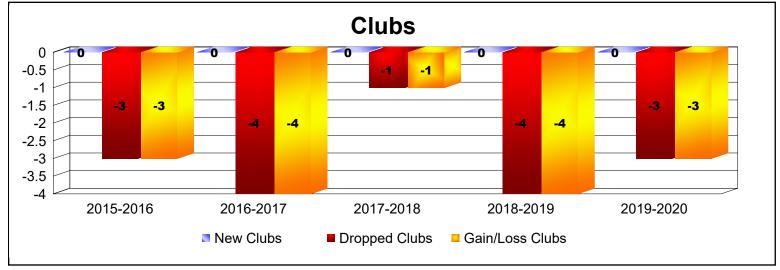
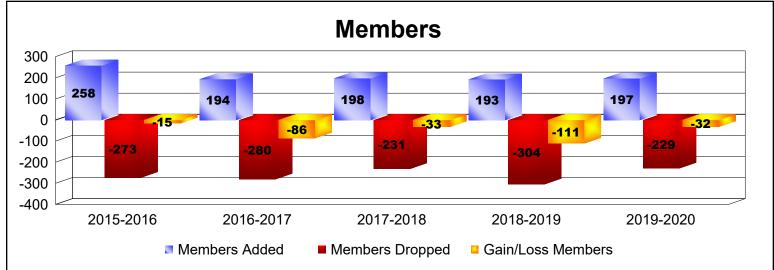
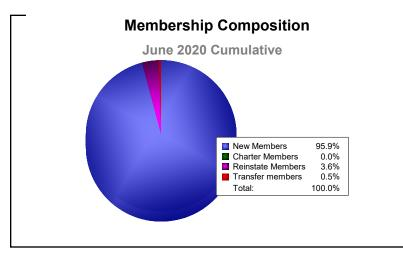
District 335 A

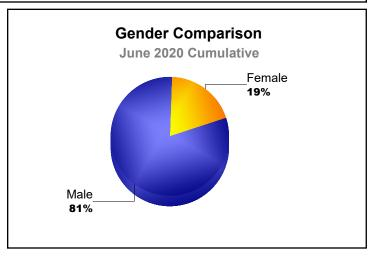
As of June 2020 Cumulative

Year	New Clubs	Dropped Clubs	Gain/ Loss Clubs	New Members	Charter Members	Reinstate Members	Transfer Members	Total Member Added	Total Members Dropped	Gain/ Loss Members
2015-2016	0	-3	-3	243	0	6	9	258	-273	-15
2016-2017	0	-4	-4	174	0	6	14	194	-280	-86
2017-2018	0	-1	-1	193	0	5	0	198	-231	-33
2018-2019	0	-4	-4	161	0	7	25	193	-304	-111
2019-2020	0	-3	-3	189	0	7	1	197	-229	-32
Average	0	-3	-3	192	0	6	10	208	-263	-55









MBR0065 Page 1 of 1 7/7/2020 3:43:57AM